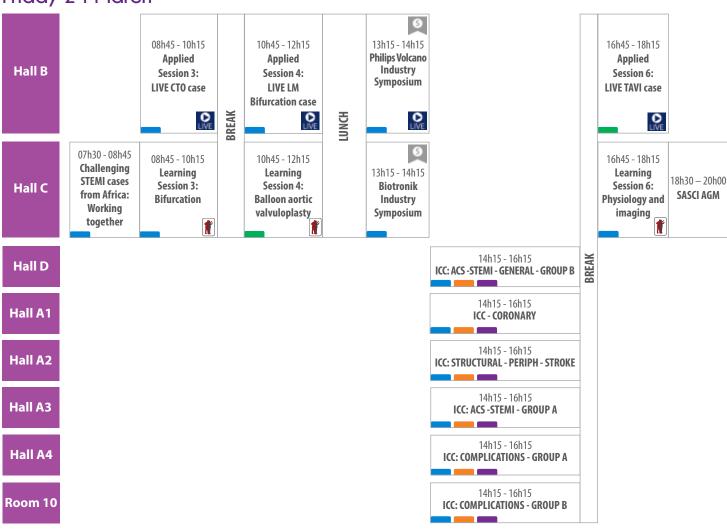
Thursday 23 March



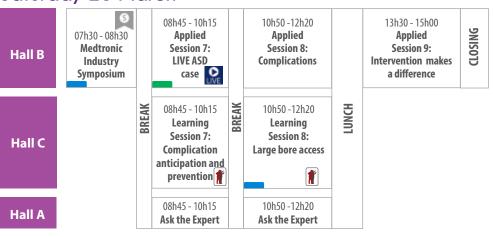




Friday 24 March



Saturday 25 March



Coronary Interventions Interventions for Valvular Disease Peripheral Interventions Interventions for Stroke LIVE case demonstration Sponsored Sessions

14h30 - 15h00 **MAIN ARENA** HALL B **Opening Ceremony**

Opening of AfricaPCR 2017 F. Hellig, M. Ntsekhe, D. Kerrigan **PCR Family** W. Wijns

16h45 - 18h15 **MAIN ARENA** HALL B



Session 2: Applied - LIVE case Physiology & Imaging

How to perform multi-vessel PCI using FFR / iFR and OCT

Operators: D. Kettles, S. Pandie Facilitators: S. El Togbi, T. Mabin Panel: S.M. Karim, W. Wijns, H. Otieno, Y. Johnson, F. Hellig, M. Ntsekhe, I. Mohamed

Attend this session if you want:

- > To understand the principles of FFR and related indices of myocardial ischemia
- > To learn how to implement FFR and OCT in conducting appropriate PCI to treat multivessel disease
- > To observe and discuss the usefulness of these techniques

MAIN ARENA HALL B

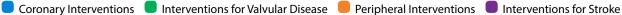
15h00 – 16h30 **Session 1: Applied** LIVE case - PTMC **Percutaneous Trans Mitral** Commissurotomy

Current magnitude and trends of rheumatic heart disease in Africa

Operators: R. Essop, H. Gamra, F. Peters Facilitators: S. Khan, M. Ntsekhe Panel: G. Yonga, P. Manga, T.R. Raghu, A. El Sayed, J. Scherman, B. Levetan, A. Suliman, M. Zaki

Attend this session if you want:

- > To understand the indication and selection criteria for PTMC candidates
- > To learn how to safely perform a PTMC procedure through a LIVE case demonstration
- > To gain confidence in the therapy while preventing and managing potential complications



ROOM 2 **HALL C**

07h30 – 08h45 Challenging STEMI cases from **Africa: Working together** Stent - Save a Life @ AfricaPCR

Chairpersons: A. Snyders, C. Naber Panel: H. Otieno, H. Gamra, S. Khan, P. Manga, A. Vachiat, M. Zaki

Attend this session if you want:

- > To discuss difficulties in STEMI care in Africa along challenges in real life patients
- > To exchange with your colleagues how we can improve STEMI care throughout
- > To understand how you can contribute to the Stent - Save a Life! initiative in Africa

07h30 - 07h35

Welcome & Session Objectives

A. Snyders

07h35 - 07h55

CASE I: STEMI MANAGEMENT POST TROMBOLYSIS – South African Public Health African environment

S. Khan, S. Pandie

07h55 - 08h15

CASE 2: STEMI MANAGEMENT LATE PRESENTATION: - African Environment

H. Otieno

08h15 - 08h20

STEMI SA focus points

A. Snyders

08h20 - 08h30

AFRICA STENT - SAVE A LIVE Initiative

C Naher

08h30 - 08h40

Discussion and audience interaction

08h40 - 08h45

H. Otieno

Key Learnings

ROOM 2 **HALL C**



08h45 − 10h15 Session 3: Learning Bifurcation in a Resource Limited Setting

Facilitators: D. Kettles, A. Mohamed,

H Otieno

Media Driver: K. Moeketsi

Attend this session if you want to:

- > Learn how to develop strategies for bifurcation lesions intervention
- > Discuss how to utilise basic equipment as well as dedicated devices to perform safe bifurcation PCI
- > Exchange case-based tips and tricks for bifurcation PCI

MAIN ARENA HALL B



10h45 - 12h15 | Session 4: Applied - LIVE case -LM Bifurcation **Left Main Bifurcation**

> Operators: F. Hellig, M. Jeilan Facilitators: A. Horak, R. Byrne Panel: B. Gersh, G. Cassel, Y. Johnson, J. van Wyk, C. Yankah, S. Pandie, A. Mohamed, M. Zaki

10h45 - 10h55

PCI vs CABG in left main disease: 'What have we learnt from Noble and Excel?'

B. Gersh

Attend this session if you want:

- > To understand the anatomy of the left main
- > To observe how a left main procedure can be safely performed
- > To gain or improve confidence in deciding when and how to perform left main PCI

MAIN ARENA HALL B

08h45 - 10h15 - Session 3: Applied - LIVE case - CTO **Chronic Total Occlusion**

Facilitators: J. Vorster, S. Pandie Operators: F. Hellia, S. Walsh Panel: G. Sianos, A. Horak, R. Birkemeyer,

M. Jeilan, C. Zambakides, T.R. Raghu,

M. Petersen

Attend this session if you want:

- > To simplify the complexity of clinical decision making in CTO PCI using a specific case example
- > To observe how a complex procedure can be learned and performed
- > To gain or improve confidence in deciding when and how to perform CTO PCI

10h45 – 12h15 📮 ROOM 2 **HALL C**



Session 4: Learning the Technique: How to Perform **Balloon Aortic Valvuloplasty**

Facilitators: H. Gamra, T. Mabin Media Driver: B. Griffiths

Attend this session if you want to:

- > Learn how to select candidates for balloon aortic valvuloplasty in the African context
- > Learn how to safely perform a step by step BAV procedure
- > Gain confidence in performing a BAV procedure while preventing and managing potential complications

	Philips Volcano Industry Symposium	ROOM A1	Coronary Interventions (Continued)	
MAIN ARENA HALL B	Clinical outcome data from DEFINE-FLAIR and iFR SWEDEHEART: implications for coronary revascularisation practice with iFR co-registration	14h35 – 14h45	Anomalous origin of the left main trunk from the right coronary sinus with a retroaortic course by multi-detector computed tomography coronary angiography H. Ebeid	
	Chairpersons: T. Mabin, D. Kettles, A. Latib Operator: J. Davies	14h45 – 14h55	Two stent strategy in true bifurcation lesion is not optional A. Kassem	
	Attend this session if you want:	141 55 151 05	FFR - the be all and end all	
	 To get insight to the Primary outcomes from DEFINE-FLAIR and iFR SWEDEHEART 	14h55 – 15h05	K. Ho Coronary AV fistula	
	> To know how, using iFR co-registration assists to predict and plan complex PCI	15h05 – 15h15	L. Kabwe	
		15h15 – 15h25	PCI in an anomalous right coronary artery J. Chen	
VI 2	Biotronik Industry Symposium World's first resorbable	15h25 – 15h35	PCI in a Tortuous LIMA graft through left radial route A.K. Pradhan	
LL C	magnesium scaffold Chairpersons: S. Khan, G. Cassel	15h35 – 15h45	Caught between a rock and a subtotal occlusion	
S	Attend this session if you want to:		P. Naran	
	Get insight in to the first drug eluting resorbable magnesium scaffold	15h45 – 16h15	Discussion	
	> Learn more about the clinical outcomes of			
	MagmarisLearn more about the differences between magnesium and polymeric scaffolds	ROOM A2 14h15 – 16h15	Structural Heart – Peripheral & Stroke Intervention Facilitators: H. Gamra, A. Horak, Y. Johnson	
	Magnesium scaffold: opening a new era R. Birkemeyer	14h15 – 14h25	Apical pericardiocentesis; the life saving procedure in difficult situation	
	 Expert Magmaris user shares his experience F. Hellig Scaffold technology – will promise become 	14h25 – 14h35	A. Kassem Paravalvular leak post TAVI J. Vorster	
	reality? R. Byrne	14h35 – 14h45	Percutaneous Closure of Post-MI Ventriculoseptal Rupture B. Griffiths	
5h15	Interactive Case Corner Sessions Attend this session if you want to: > Share and transfer information, concepts,	14h45 – 14h55	Transcatheter Aortic valvimplantation: early outcomes from the multi-centre South African Registry J. Scherman	
	techniques and skills in a highly interactive way > Foster and encourage critical thinking	14h55 – 15h05	A patients with a "cardiac tumour" requiring stents B. Brits	
	Develop and understand the role of devices and pharmacological products	15h05 – 15h15	Killing two birds with one stone D. Zachariah	
OM A1	Coronary Interventions	15h15 – 15h25	Discussion	
- 16h15	Facilitators: M. Jeilan, C. Kyrikakis, N. Ossei-Gerning	15h25 – 15h35	Ideal stroke intervention case M. Abelson	
– 14h25	Extreme Triple Vessel Disease Managed by PCI G. Angel	15h35 – 15h45	My most challenging stroke case M. Abelson	
– 14h35	Multi-vessel PCI by "Combo technique" - First case in Bangladesh M.J. Uddin	15h45 – 15h55	M. Apelson Coil embolisation of pseudoaneurysm of replaced right hepatic artery R. Modi	
		15h55 – 16h15	Discussion	

ROOM A3 14h15 - 16h15	Acute Coronary Syndrome – STEMI Facilitators: A. Suliman, S. Khan, P. Manga	ROOM A4 15h45 – 15h55	Complications - Group A (Continued) Should I continue through the same
14h15 – 14h25	Reptilian heart L. Kabwe	131143 – 131133	approach? M.J. Uddin
14h25 – 14h35	How should we treat vulnerable plaque? M. Abelson	15h55 – 16h05	Where has it gone? D. Zachariah
14h35 – 14h45	Our local experience D. Zachariah	16h05 – 16h15	Discussion
14h45 – 14h55	An Unexpected AMI G. Angel		
14h55 – 15h05	Pharmaco Invasive Strategy in STEMI (A case of Rescue PCI) A. Yearoo	HALL D 14h15 – 16h15	Acute Coronary Syndrome – STEMI & General Facilitators: A. Mohamed, C. Naber, M. Ntsekhe
15h05 – 15h15	IVUS in the assessment of non-flow-limiting plaque rupture in STEMI B. Griffiths	14h15 – 14h25	Two lives at stake A. Haroon
15h15 – 15h25	Decision making in LAD proximal LAD disease	14h25 – 14h35	When you hear hoofbeats A. van Rensburg
15h25 – 15h35	A. Mutyaba STEMI mechanical complication B. Kiggundu	14h35 – 14h45	Acute stent thrombosis, VF arrest, successful reperfusion K. Moeketsi
15h35 – 15h45	Stent thrombosis the dark side of coronary stenting A. Kassem	14h45 – 14h55	40-year old with unstable angina: Instent restenosis with stent fracture J. Kayima
15h45 – 15h55	An unsusual acute coronary syndrome A. Mutyaba	14h55 – 15h05	53-year old with STEMI: Decisions in multi- vessel disease W. Nyakoojo
15h55 – 16h05	CTO technique is mandatory during primary PCI in late-comer STEMI A. Kassem	15h05 – 15h15	Thrombus in Aneurysmal Coronary Arteries R. Lutchman
16h05 – 16h15	Discussion	15h15 – 15h25	Optical coherence tomography establishes the diagnosis in recurrent ST elevation myocardial infarction H. Snyman
ROOM A4 14h15 – 16h15	Complications - Group A Facilitators: H. Otieno, D. Kettles, G. Sianos	15h25 – 15h35	Situs Inversus totalis and coronary artery disease by multi-detector computed
14h15 – 14h25	Entrapment of coronary guidewire R. Modi		tomography coronary angiography H. Ebeid
14h25 – 14h35	Microcoil for the management of coronary artery perforation <i>R. Modi</i>	15h35 – 15h45	Anomalous origin of the right coronary artery from the left coronary sinus by multi-detector computed tomography <i>K. Elkhashab</i>
14h35 – 14h45	Complication of ostial Percutaneous Coronary Intervention R. Modi	15h45 – 15h55	What is it? R. Lutchman
14h45 – 14h55	A tangled mess A. Mutyaba	15h55 – 16h15	Discussion
14h55 – 15h05	Wire wrap in proximal LAD stent M. Abelson		
15h05 – 15h15	The nightmares during PCI for LAD in very elderly patients A. Kassem		
15h15 – 15h25	Definite very early stent thrombosis <i>G. Angel</i>		
15h25 – 15h35	Put a stent or retrieve it? M.J. Uddin		
15h35 – 15h45	LAD CTO managed by PCI with unexpected complication G. Angel		

ROOM 10 **Complications - Group B** LEVEL 1 Facilitators: S. El Tobgi, W. Wijns, R. Byrne 14h15 - 16h15 14h15 - 14h25 **Access complication** B. Kiggundu 14h25 - 14h35 Left main stem artery dissection C. Chishala Right coronary artery ostium dissection 14h35 - 14h45 B. Kiggundu Non-deflatable angioplasty balloon 14h45 - 14h55 during complex PCI - a rare but serious complication A. Becker Less is more, more or less 14h55 - 15h05 A. Vachiat Latrogenic coronary dissection 15h05 - 15h15 M. Mouffok 15h15 - 15h25 Percutaneous trans-mitral commissurotomy for severe mitral stenosis complicated by stroke C. Chishala TAVI complication 15h25 - 15h35 K. Moeketsi

16h45 - 18h15 ROOM 2 **HALL C**

Session 6: Learning Physiology & **Imaging**

Facilitators: M. Jeilan, A. Yearoo, M. Petersen Media Driver: A. Mutyaba

Attend this session if you want to:

- > Understand the principles for using coronary imaging and physiology
- > Learn a step by step approach to setting up the required equipment in your
- > Interpret intracoronary images and physiological waveforms by observing recorded real-life examples and interacting with colleagues

ROOM 2

HALL C

18h30 – 20h00 - SASCI Annual General Meeting

16h45 - 18h15 **MAIN ARENA** HALL B

15h35 - 16h15

Session 6: Applied - LIVE case - TAVI **Transcatheter Aortic Valve Implantation**



Operators: A. Latib, H. Weich, J. Scherman, Facilitator: F. Hellig, C. Yankah, J. van Wyk Panel: B. Gersh, H. Gamra, O. Mendiz, M. Sussman, T.P. Pillay, F. Bourlon

16h45 - 16h55

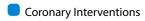
The evolution of TAVR: Is it time to extend this to low-risk patients?

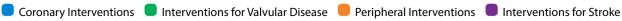
B. Gersh

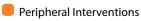
Discussion

Attend this session if you want:

- > To learn when to perform TAVI
- > To observe how a TAVI procedure can be safely performed even with limited resources
- > To improve your ability as a non-TAVI operator to select and inform appropriate TAVI candidates







07h30 – 08h30 MAIN ARENA HALL B

Medtronic Industry Symposium Complete Revascularisation in the High Risk Patients



- > To better understand what makes a patient high-risk
- > To share what could be the ideal preparation of a high-risk patient for a procedure
- To appreciate how to prevent and avoid complications in high-risk patients

Chairperson: F. Hellig

Case Presentation: Complete Revascularisation in an ACS patient with Hemodynamic Instability G. Sianos

Case Presentation: Complete Revascularisation in Post CABG patient C. Zambakides

Session 7: Applied - LIVE case - ASD

10h50 – 12h20 MAIN ARENA HALL B

Session 8: Applied - Complications

Facilitators: Y. Johnson, A. Suliman Panel: G. Sianos, C. Naber, C. Kariuki, M. Abelson, S. Pandie, G. Cassel, L. Gaweses

Attend this session if you want to:

- Life-threatening occlusive dissection of the LMS
- Life-threatening coronary perforation
- > Stroke on table

10h50 – 12h20 ROOM 2 HALL C



Session 8: Learning Large Bore Femoral Access

Facilitators: A. Latib, H. Weich Media Driver: HW. Snyman

Attend this session if you want:

- > To learn how to perform safe and accurate common femoral artery puncture
- > To learn step-by-step teaching of a largebore pre-closure device
- > Tips and tricks to avoid, detect and manage vascular complications

Facilitators: S. Brown, R. Birkemeyer Operators: F. Bourlon, J. Harrisberg, F. Peters Panel: K.A. Sorour, A. El Sayed, Y. Johnson,

J. Lawrenson, M. Sussman, E. Hoosen, H. Pribut

Attend this session if you want:

Atrial Septal Defect

- > To learn how to assess an ASD for closure
- To observe how an ASD closure procedure can be learned and safely performed
- To gain confidence in introducing an ASD programme in the participant's hospital

10h50 – 12h20

ROOM 3 HALL A

Ask the Expert

Facilitators: W. Wijns, R. Byrne

Attend this session if you want to:

 Ask the expert any question on your mind, discuss and clarify issues and explore practical solutions to unresolved challenges

08h45 – **10h15** ROOM 2 HALL C

08h45 - 10h15

MAIN ARENA

HALL B

Session 7: Learning Complication Anticipation & Prevention

Facilitators: W. Howell, M. Makotoko,

A. Sarkin

Media Driver: K. Moeketsi

Attend this session if you want to:

- Identify and be aware of general and specific complications that occur with a procedure
- Highlight that with proper planning and thought, complications can be dramatically reduced
- Set up checklists and algorithms to minimise the likelihood of complications

13h30 – 15h00 MAIN ARENA HALL B

Session 9: Applied – Intervention makes a difference: Stories from your practice

Percutaneous interventions are clinically dramatically worthwhile interventions that change lives both in the short and the long term

Facilitators: D. Kettles, N. Ossei-Gerning, W. Wijns

Panel: F. Hellig, M. Ntsekhe, B. Gersh, A. Mohamed, M. Jeilan, A. Latib, Y. Johnson

Cases

- > Complex coronary case
- Mitral balloon
- > Stroke intervention
- > TAVI valvular
- > ASD intervention

08h45 – **10h15** ROOM 3

HALL A

Ask the Expert

Facilitators: B. Gersh, C. Naber

Attend this session if you want to:

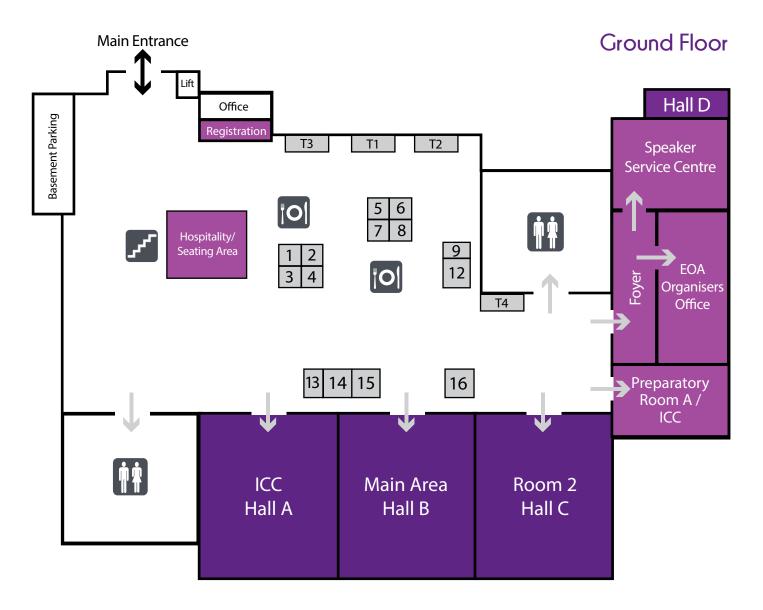
 Ask the expert any question on your mind, discuss and clarify issues and explore practical solutions to unresolved challenges

15h00 MAIN ARENA HALL B

Closing Remarks

F. Hellig, M. Ntsekhe

On behalf of the Course Directors we sincerely thank the following companies for their generous and valuable support of this important educational meeting



	Booth		Table
Baroque Medical	15	Amayeza Abantu Biomedical	2
Biotronik	7	Biologica Pharmaceuticals	1
Boston Scientific	4	Bonitas	4
Condor Medical	8		
Edwards Lifesciences	13	Additional Partners	
Europa Organisation Africa	3	Aspen Pharmacare	
GE Healthcare	14	Boehringer Ingelheim	
Medtronic	12	Inova Pharmaceuticals	
Paragmed	9		
Philips SA	5	Associations	
Sanofi	2	PASCAR	
Siemens Healthineers	6	SA Heart Association	3
Terumo Corporation	16	SASCI	
Torque Medical	1		